

November 7, 2022

Report of the

Municipal Electoral Officer

2022 Municipal Elections

CHARLOTTETOWN
SUMMERSIDE
STRATFORD
CORNWALL
THREE RIVERS

December 6th, 2022

City of Charlottetown

City of Summerside

Town of Stratford

Town of Cornwall

Town of Three Rivers

To: Mayor, Councillors and CAO's for each Municipality:

RE: 2022 Municipal Elections – November 7th, 2022

I am pleased to submit the Report of the Municipal Electoral Officer to the Mayor and Councillors of the five municipalities that contracted Elections PEI to run their Municipal Elections on Monday November 7th, 2022 pursuant to the *Municipal Government Act* and the corresponding *Municipal Election Regulations*.

Elections PEI continued its contract with the four municipalities that contracted the office to run the elections for them as well as adding in the Town of Three Rivers. This contract expires in January of 2023 and will be negotiated with each municipality at that time.

I would like to express my thanks to the staff of Elections PEI, the Returning Officers, Elections Clerks, and the over 350 people that were hired and who worked so hard at the polls to ensure that these elections were a success.

Sincerely,

Tim G. Garrity Chief Electoral Officer

Elections PEI

2022 Municipal Election Report

Table of Contents

City of Charlottetown	
Nominated Candidates	1
Ballots cast for Mayor / Municipal overview	3
Results by Ward	5
City of Summerside	
Nominated Candidates	25
Ballots cast for Mayor / Municipal overview	27
Results by Ward	29
Town of Stratford	
Nominated Candidates	45
Ballots cast for Mayor / Municipal overview	47
Results by Ward	49
Town of Cornwall	
Nominated Candidates	55
Ballots cast for Mayor / Municipal overview	57
Candidate Results	59
Town of Three Rivers	
Nominated Candidates	61
Ballots cast for Mayor / Municipal overview	63
Results by Ward	65

2022 Municipal Election Report



City of Charlottetown

MAYOR CANDIDATES <u>BROWN, Philip</u>

MULLEN, Daniel VILLARD, Cecil

WARD NAME COUNCILLOR CANDIDATES

Ward 1

Queens Square <u>JANKOV, Alanna</u>

MORRISON, Joanna MUNN, Wade

Ward 2 JAMES POIRIER, Wendi

Belvedere MACLEOD, Terry

MCMURRAY, Eric MUTTART, Justin

Ward 3 <u>BECK, Norman</u>
Brighton MACLEOD, Barb

Ward 4 DYLLA, Barbara Spring Park TWEEL, Mitchell G.

Ward 5 CARROLL, Tony
Ellen's Creek COUSINS, Daniel
MACINTYRE, Pauline

RAMSAY, Kevin

Ward 6 <u>DOIRON, Bob</u> Mount Edward RAMSAY, Ryan

Ward 7 CLARK, Linda
Beach Grove GAUDET, Paul

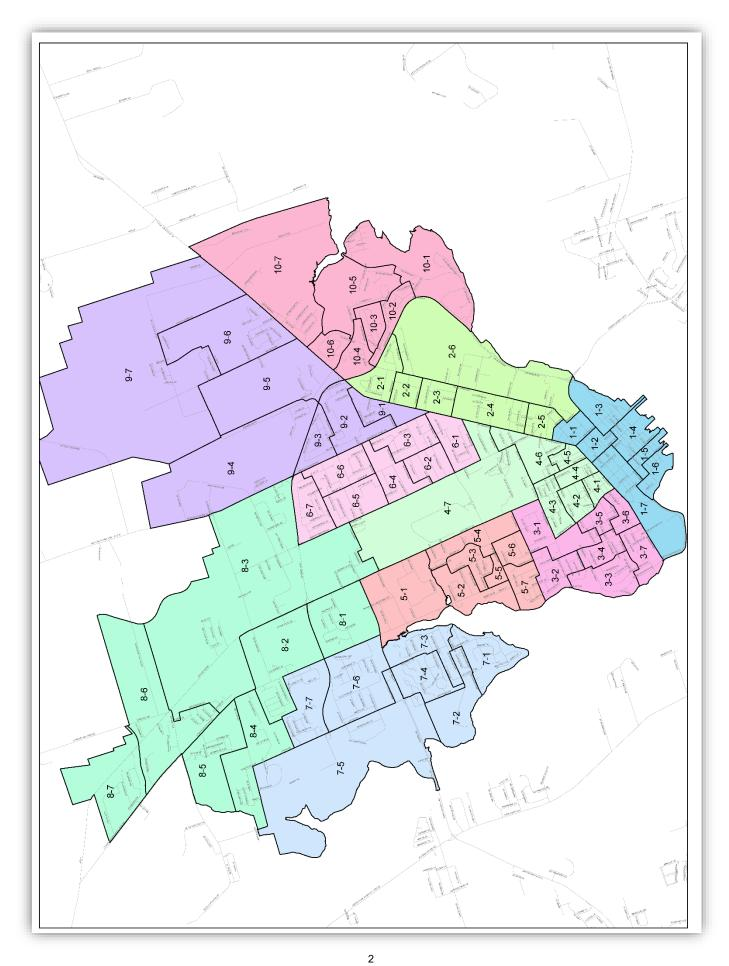
MCALEER, John

Ward 8 DRISCOLL, Corey
Highfield MACKINNON, Trevor
WIGHT, Charlene

Ward 9 GAY, Gordon Stonepark MCCABE, Julie

Ward 10 <u>BERNARD, Terry</u>

Falconwood





MAYOR

		Ballots Cast for Mayor Candidates				
No.	Ward	Number	BROWN, Philip	MULLEN,	VILLARD,	
		of Electors		Daniel	Cecil	
1	Queens Square	2434	571	237	274	
2	Belvedere	2262	486	268	314	
3	Brighton	2437	726	264	454	
4	Spring Park	2681	660	314	338	
5	Ellen's Creek	2177	413	193	291	
6	Mount Edward	2305	526	231	463	
7	Beach Grove	2398	503	185	473	
8	Highfield	2682	491	286	468	
9	Stonepark	2563	442	212	328	
10	Falconwood	2384	444	166	234	
	Total	24,323	5262	2356	3637	

^{*} Elector: registered eligible person entitled to vote at the election Voter: has voted

HISTORIC AND CURRENT VOTER TURNOUT

Year	# of Electors	# of Votes	Percentage
2000	21,308	12,018	56 %
2003	24,236	13,894	57 %
2006	22,570	13,241	59 %
2010	22,718	12,442	55 %
2014	23,038	13,449	58 %
2018	25,077	14,578	58 %
2022	24,323	11,394	47 %

VOTER INFORMATION CARDS

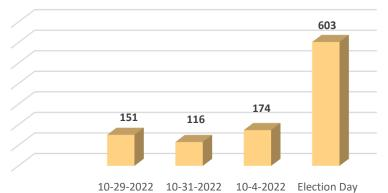
Total number of voters 11,394

Voters presenting Voter Information Cards at Polls 8,883

Percentage of voters presenting Voter Information Cards 78%

CHARLOTTETOWN WARD 1 In-Person Voting Opportunities

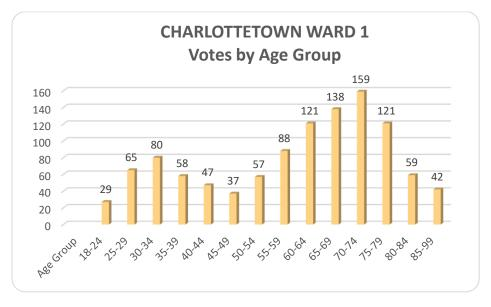




CHARLOTTETOWN WARD 1
In-Person Voting by Hour

438

400
300
200
100
Voting Hour
9a-12p
12p-4p
4p-7p



WARD NO. 1 QUEENS SQUARE

Returning Officer: Amy Doyle



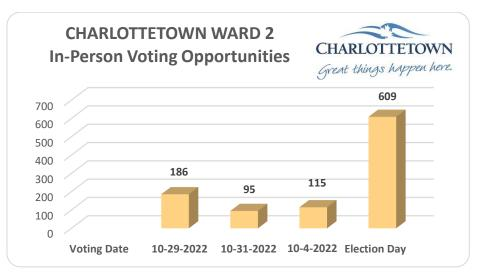
MAYOR

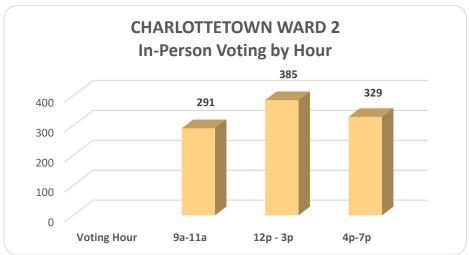
Poll	Poll Name:	Number	Number of	Rejected	Ballots Cast	for Mayor C	andidates
No	QUEENS SQUARE	of Eligible Electors	Valid Ballots Cast	Ballots	BROWN, Philip	MULLEN, Daniel	VILLARD, Cecil Francis
*	Advance		500	10	256	104	130
1	Pleasant St	259	57	1	29	10	17
2	Clarke St	370	76	2	43	21	10
3	Cumberland St	300	62	0	29	13	20
4	King St	372	124	2	67	28	27
5	Pownal St	401	121	1	61	35	24
6	Haviland St	387	91	1	53	10	27
7	Fitzroy St	345	69	1	33	16	19
	Total	2434	1100	18	571	237	274

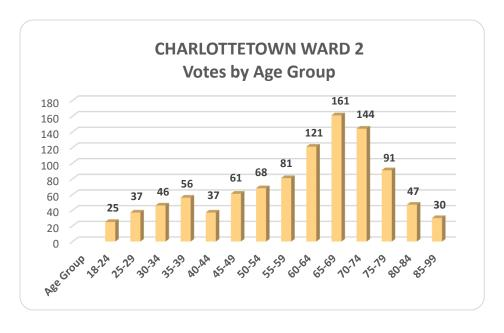
^{*} Includes all Advance, Hospital Polls, Mobile Polls, and Mail-in Ballots: 45% Voter Turnout

Poll	Poll Name:	Number	Number of	Rejected	Ballots Cast for Councillor		
No	QUEENS	of	Valid	Ballots	Candidates	;	
	SQUARE	Eligible	Ballots Cast		JANKOV,	MORRISON,	MUNN,
		Electors			Alanna	Joanna	Wade
*	Advance		500	7	261	190	42
1	Pleasant St	259	57	1	26	27	3
2	Clarke St	370	76	0	32	39	5
3	Cumberland St	300	61	1	23	32	5
4	King St	372	124	2	57	56	9
5	Pownal St	401	121	1	57	58	5
6	Haviland St	387	91	0	57	31	3
7	Fitzroy St	345	69	2	34	29	4
	Total	2434	1,099	14	547	462	76

^{*} Includes all Advance, Hospital Polls, Mobile Polls, and Mail-in Ballots: 45% Voter Turnout







WARD NO. 2 BELVEDERE

Returning Officer: Amy Doyle



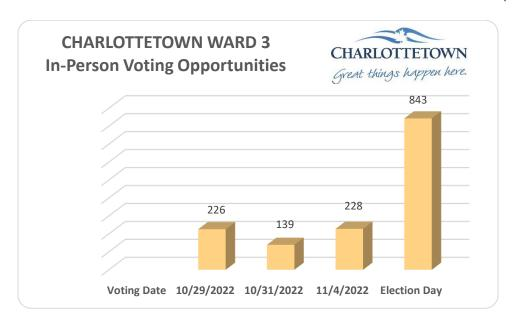
MAYOR

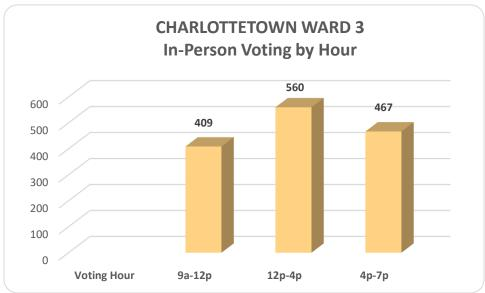
Poll	Poll Name:	Number	Number of	Rejected	Ballots Cast for Mayor Candidates		
No	BELVEDERE	of Eligible Electors	Valid Ballots Cast	Ballots -	BROWN, Philip	MULLEN , Daniel	VILLARD, Cecil Francis
*	Advance		473	6	207	117	143
1	Francis Ln	318	105	1	40	14	50
2	Fountain Dr	379	45	1	23	10	11
3	Falconwood Dr	379	97	2	47	28	20
4	Linden Av	424	115	1	52	27	35
5	Esher St	399	126	0	65	33	28
6	Riverside Dr	363	121	3	52	39	27
	TOTALS	2262	1082	14	486	268	314

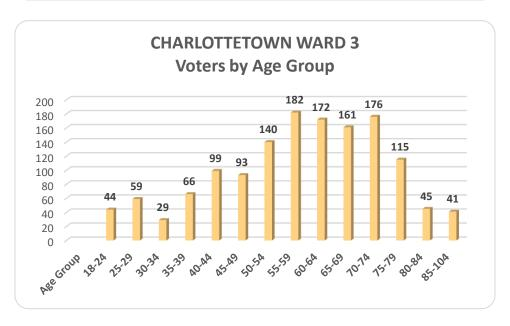
^{*} Includes all Advance, Hospital Polls, Mobile Polls, and Mail-in Ballots: 47% Voter Turnout

Poll	Poll Name:	Number	Number	Rejected	Ballots Cast for Councillor Candidates			
No	BELVEDERE	of Eligible Electors	of Valid Ballots Cast	Ballots	JAMES POIRIER, Wendi	MACLEOD, Terry	MCMURRAY, Eric	MUTTART, Justin
*	Advance		473	7	114	148	12	192
1	Francis Ln	318	105	0	17	23	0	65
2	Fountain Dr	379	44	1	11	12	5	15
3	Falconwood							
	Dr	379	97	0	28	28	2	39
4	Linden Av	424	115	0	11	47	2	55
5	Esher St	399	126	1	33	33	6	53
6	Riverside Dr	363	121	1	36	27	0	57
	TOTALS	2262	1081	10	250	318	27	476

^{*} Includes all Advance, Hospital Polls, Mobile Polls, and Mail-in Ballots: 47% Voter Turnout







WARD NO. 3 BRIGHTON

Returning Officer: Allison MacDonald



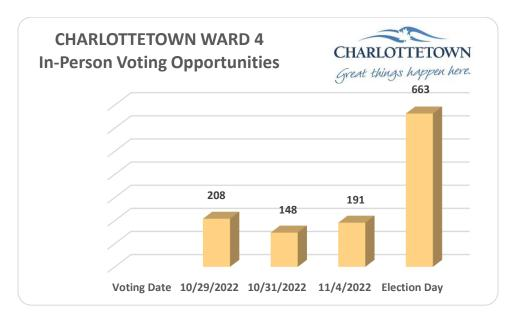
MAYOR

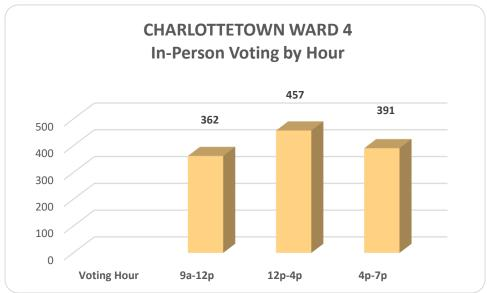
Poll	Poll Name:	Number	Number of	Rejected	Ballots Cast	t for Mayor C	andidates
No	BRIGHTON	of Eligible Electors	Valid Ballots Cast	Ballots	BROWN, Philip	MULLEN, Daniel	VILLARD, Cecil Francis
*	Advance		622	8	308	110	196
1	Dunkirk	331	111	1	52	27	31
2	Westwood Cr	372	133	2	65	18	48
3	St Claire Av	384	142	4	71	10	57
4	Sidmount Av	302	104	1	52	23	28
5	Green St	354	115	1	64	21	29
6	Churchill Av	344	120	1	69	24	26
7	York Ln	350	119	4	45	31	39
	TOTALS	2437	1466	22	726	264	454

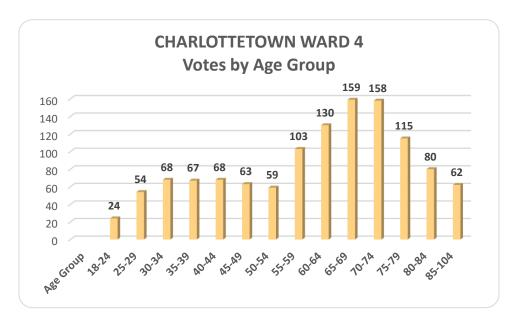
^{*} Includes all Advance, Hospital Polls, Mobile Polls, and Mail-in Ballots: 60% Voter Turnout

Poll No	Poll Name: BRIGHTON	Number of Eligible	Number of Valid	Rejected Ballots	Ballots Cast for Councillor Candidates	
110	Dillomon	Electors	Ballots	Ballots	BECK,	MACLEOD,
			Cast		Norman	Barb
*	Advance		609	2	377	230
1	Dunkirk	331	111	1	59	51
2	Westwood Cr	372	133	0	77	56
3	St Claire Av	384	142	0	97	45
4	Sidmount Av	302	104	0	70	34
5	Green St	354	114	0	73	41
6	Churchill Av	344	120	0	73	47
7	York Ln	350	119	4	70	45
	TOTALS	2437	1452	7	896	549

^{*} Includes all Advance, Hospital Polls, Mobile Polls, and Mail-in Ballots: 59.6% Voter Turnout







WARD NO. 4 SPRING PARK

Returning Officer: Allison MacDonald



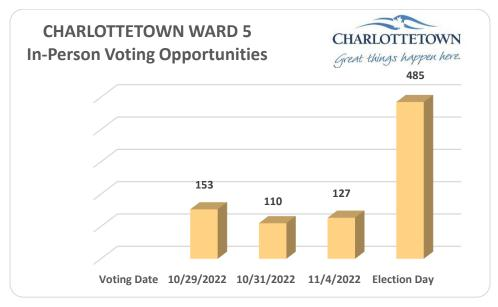
MAYOR

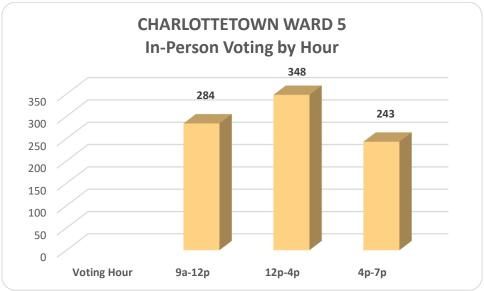
Poll	Poll Name:	Number of	Number of	Rejected	Ballots Cast for Mayor Candidates		Candidates
No	SPRING PARK	Eligible Electors	Valid Ballots Cast	Ballots	BROWN , Philip	MULLEN, Daniel	VILLARD, Cecil Francis
*	Advance		673	10	314	140	209
1	Passmore St	298	76	1	43	14	18
2	Desbrisay Cr	354	103	1	47	31	24
3	Summer St	400	101	1	54	30	16
4	Alley St	308	70	3	39	22	6
5	Upper						
	Hillsborough	418	90	0	47	26	17
6	Lapthorn Av	409	130	1	66	35	28
7	Deblois St	494	86	0	50	16	20
	TOTALS	2681	1329	17	660	314	338

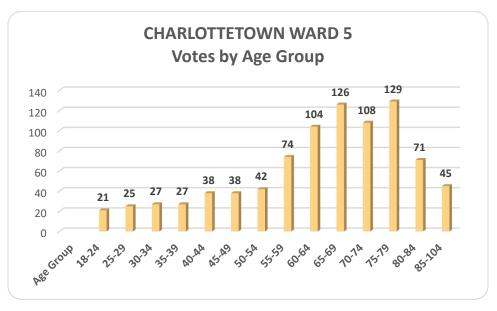
^{*} Includes all Advance, Hospital Polls, Mobile Polls, and Mail-in Ballots: 49.6% Voter Turnout

Poll No	Poll Name: SPRING PARK	Number of	Number of Valid	Rejected Ballots	Ballots Cast for Councillor Candidates	
		Eligible	Ballots Cast		DYLLA,	TWEEL,
		Electors			Barbara	Mitchell G.
*	Advance		675	5	271	399
1	Passmore St	298	76	0	36	40
2	Desbrisay Cr	354	103	0	50	53
3	Summer St	400	101	2	70	29
4	Alley St	308	70	0	44	26
5	Upper Hillsborough	418	90	1	49	40
6	Lapthorn Av	409	130	2	63	65
7	Deblois St	494	86	0	32	54
	TOTALS	2681	1331	10	615	706

^{*} Includes all Advance, Hospital Polls, Mobile Polls, and Mail-in Ballots: 49.6% Voter Turnout







WARD NO. 5 ELLEN'S CREEK

Returning Officer: Sharon Carver



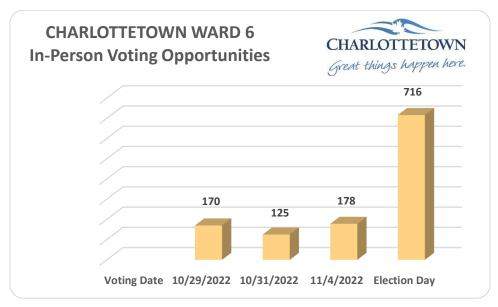
MAYOR

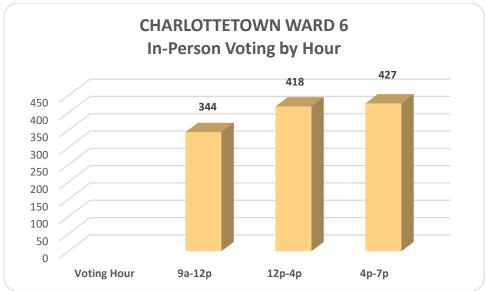
Poll	Poll Name:	Number	Number of	Rejected	Ballots Cast	for Mayor C	andidates
No	ELLEN'S CREEK	of Eligible Electors	Valid Ballots Cast	Ballots	BROWN , Philip	MULLEN , Daniel	VILLARD, Cecil Francis
*	Advance		429	6	177	87	159
1	Burns Av	287	55	1	28	13	13
2	Skyview Dr	327	96	1	40	27	28
3	Carvell Crt	272	77	1	37	14	25
4	Paton Crt	301	44	1	23	11	9
5	Garden Home	371	44	1	20	12	11
6	Ashburn Cr	321	66	1	38	14	13
7	Moreau Dr	298	98	0	50	15	33
	TOTALS	2177	909	12	413	193	291

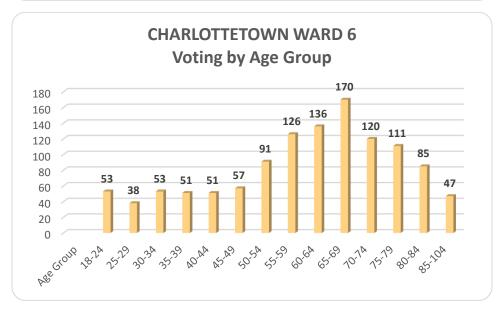
^{*} Includes all Advance, Hospital Polls, Mobile Polls, and Mail-in Ballots: 41.7% Voter Turnout

Poll	Poll Name:	Number	Number			Ballots Cast for Councillor Candidates					
No	ELLEN'S CREEK	of Eligible Electors	of Valid Ballots Cast	Ballots	CARROLL, Tony	COUSINS, Daniel	MACINTYRE, Pauline	RAMSAY, Kevin			
*	Advance		430	1	114	50	111	154			
1	Burns Av	287	55	0	8	8	13	26			
2	Skyview Dr	327	96	0	18	25	22	31			
3	Carvell Crt	272	77	0	19	24	12	22			
4	Paton Crt	301	44	1	8	13	9	13			
5	Garden Home	371	44	0	15	9	11	9			
6	Ashburn Cr	321	66	0	22	11	13	20			
7	Moreau Dr	298	98	0	18	15	23	42			
	TOTALS	2177	910	2	222	155	214	317			

^{*} Includes all Advance, Hospital Polls, Mobile Polls, and Mail-in Ballots: 41.7% Voter Turnout







WARD NO. 6 MOUNT EDWARD

Returning Officer: Sharon Carver



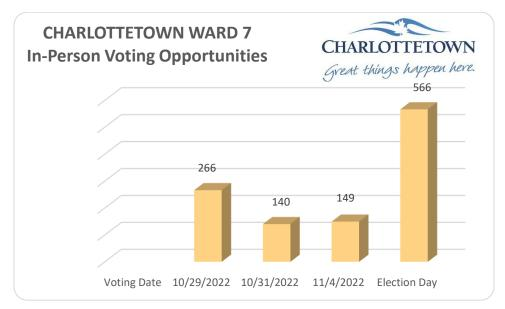
MAYOR

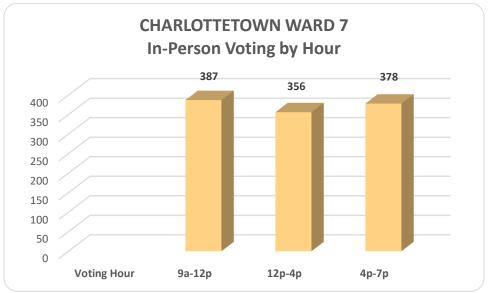
Poll	Poll Name:	Number of	Number of	Rejected	Ballots Cast for Mayor Candidates			
No	MOUNT EDWARD	Eligible Electors	Valid Ballots Cast	Ballots	BROWN , Philip	MULLEN, Daniel	VILLARD, Cecil Francis	
*	Advance		516	5	205	95	211	
1	Parkview Dr	292	72	0	40	16	16	
2	Fairview Dr	362	77	0	34	12	31	
3	Lincolnwood Dr	317	89	0	35	19	35	
4	Woodlawn Dr	306	107	1	45	24	37	
5	MacMillan Cr	354	119	1	54	23	41	
6	Rosedale Dr	329	108	1	43	24	40	
7	Fulton Dr	345	141	1	70	18	52	
	TOTALS	2305	1229	9	526	231	463	

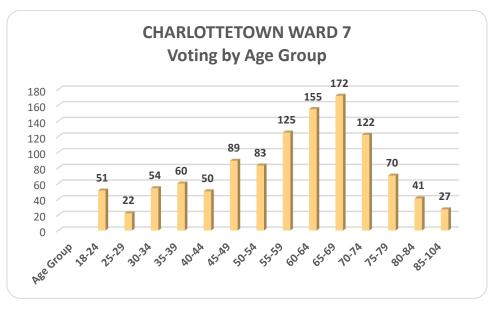
^{*} Includes all Advance, Hospital Polls, Mobile Polls, and Mail-in Ballots: 53.3% Voter Turnout

Poll No	Poll Name: MOUNT	Number of	Number of Valid	Rejected Ballots	Ballots Cast for Councillor Candidates	
	EDWARD	Eligible	Ballots Cast		DOIRON,	RAMSAY,
		Electors			Bob	Ryan
*	Advance		516	2	376	138
1	Parkview Dr	292	72	2	46	24
2	Fairview Dr	362	77	0	58	19
3	Lincolnwood Dr	317	89	2	56	31
4	Woodlawn Dr	306	107	0	76	31
5	MacMillan Cr	354	119	2	65	52
6	Rosedale Dr	329	103	1	70	32
7	Fulton Dr	345	141	0	90	51
	TOTALS	2305	1224	9	837	378

^{*} Includes all Advance, Hospital Polls, Mobile Polls, and Mail-in Ballots: 53.1% Voter Turnout







WARD NO. 7 BEACH GROVE

Returning Officer: Heather Tedford



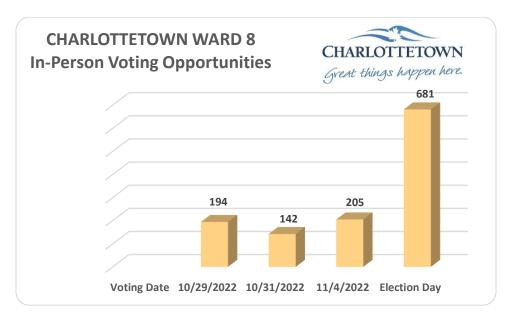
MAYOR

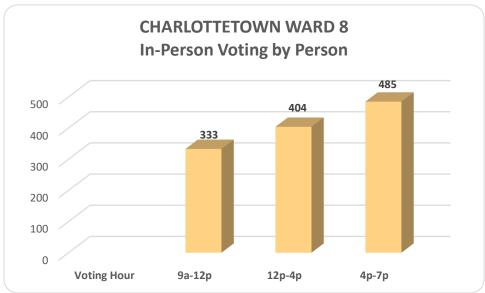
Poll	Poll Name:	Number	Number of	Rejected	Ballots Cast	t for Mayor C	andidates
No	BEACH GROVE	of Eligible Electors	Valid Ballots Cast	Ballots	BROWN , Philip	MULLEN, Daniel	VILLARD, Cecil Francis
*	Advance		611	8	248	81	274
1	Altavista Cr	340	111	3	58	19	31
2	Beach Grove	335	42	0	14	8	20
3	Wallace Dr	393	91	0	51	12	28
4	Carr Crt	365	84	1	25	23	35
5	Hurry Rd	328	73	0	38	13	22
6	Kirkdale Rd	240	65	1	30	8	26
7	Bell Heights	397	97	0	39	21	37
	Total	2398	1174	13	503	185	473

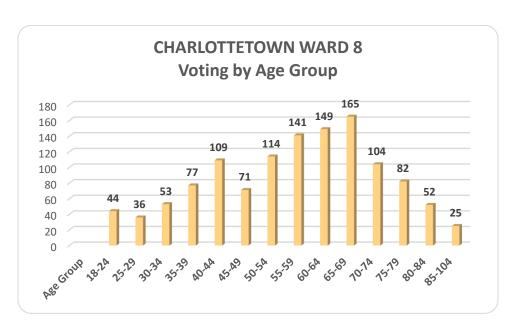
^{*} Includes all Advance, Hospital Polls, Mobile Polls, and Mail-in Ballots: 49% Voter Turnout

Poll	Poll Name:	Number	Number of	Rejected	Ballots Cast for Councillor Candidates			
No	BEACH GROVE	of Eligible Electors	Valid Ballots Cast	Ballots	CLARK, Linda	Gaudet, Paul	MCALEER, John Wilfred	
*	Advance		611	5	91	158	357	
1	Altavista Cr	340	111	0	16	27	68	
2	Beach Grove	335	43	0	9	3	31	
3	Wallace Dr	393	91	0	13	38	40	
4	Carr Crt	365	84	0	16	15	53	
5	Hurry Rd	328	73	0	12	45	16	
6	Kirkdale Rd	240	65	0	8	22	35	
7	Bell Heights	397	97	0	32	25	40	
	Total	2398	1175	5	197	333	640	

^{*} Includes all Advance, Hospital Polls, Mobile Polls, and Mail-in Ballots: 49 % Voter Turnout







WARD NO. 8 Highfield

Returning Officer: Heather Tedford



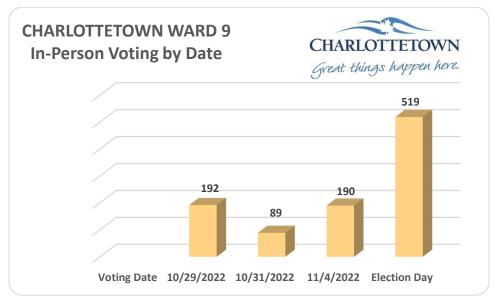
MAYOR

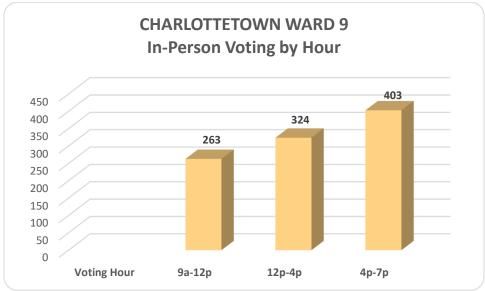
Poll	Poll Name:	Number	Number of	Rejected Ballots	Ballots Cast	for Mayor C	andidates
No	HIGHFIELD	of Eligible Electors	Valid Ballots Cast	Ballots	BROWN , Philip	MULLEN , Daniel	VILLARD, Cecil Francis
*	Advance		576	4	229	131	212
1	Katie Dr	387	76	3	23	16	34
2	Kenwood Cir	397	94	1	45	15	33
3	MacAleer Dr	367	113	0	38	36	39
4	Thorndale Dr	377	97	0	41	13	43
5	Westway Dr	331	70	1	26	17	26
6	Evergreen Dr	468	120	0	48	37	35
7	Belgrave	355	109	1	41	21	46
	Total	2682	1255	10	491	286	468

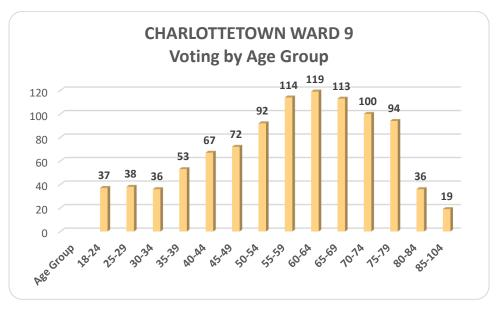
^{*} Includes all Advance, Hospital Polls, Mobile Polls, and Mail-in Ballots: 46.8% Voter Turnout

Poll	Poll Name:	Number	Number of	Rejected	Ballots Cast	for Councillor	Candidates
No	HIGHFIELD	of Eligible Electors	Valid Ballots Cast	Ballots	DRISCOLL, Corey	MacKinnon , Trevor	Wight , Charlene
*	Advance		576	9	225	279	63
1	Katie Dr	387	76	2	32	36	6
2	Kenwood Cir	397	94	2	40	35	17
3	MacAleer Dr	367	113	1	49	57	6
4	Thorndale Dr	377	97	0	44	43	10
5	Westway Dr	331	70	1	30	25	14
6	Evergreen Dr	468	120	1	60	44	15
7	Belgrave	355	109	0	56	43	10
	Total	2682	1255	16	536	562	141

^{*} Includes all Advance, Hospital Polls, Mobile Polls, and Mail-in Ballots: 46.8% Voter Turnout







WARD NO. 9 STONEPARK

Returning Officer: Ethan Garrett



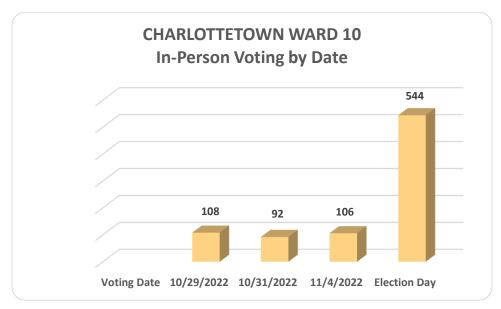
MAYOR

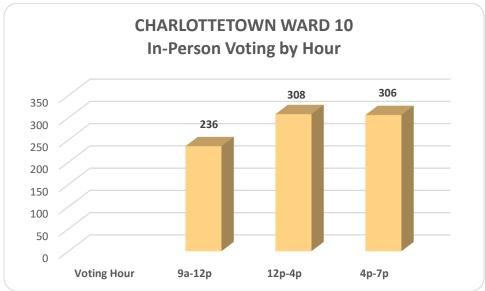
Poll	Poll Name:	Number of	Number of	Rejected	Ballots Cast for Mayor Candidates			
No	STONEPARK	Eligible Electors	Valid Ballots Cast	Ballots	BROWN, Philip	MULLEN, Daniel	VILLARD, Cecil Francis	
*	Advance		476	8	205	106	157	
1	Yorkshire Dr	337	63	0	38	5	20	
2	Ralden Av	330	77	2	34	18	23	
3	Richard Dr	326	73	2	35	17	19	
4	Norwood Rd	255	43	1	26	7	9	
5	Elena Crt	478	63	1	25	21	16	
6	Darrach St	399	87	0	41	10	36	
7	East Royalty Rd	438	114	0	38	28	48	
	TOTALS	2563	996	14	442	212	328	

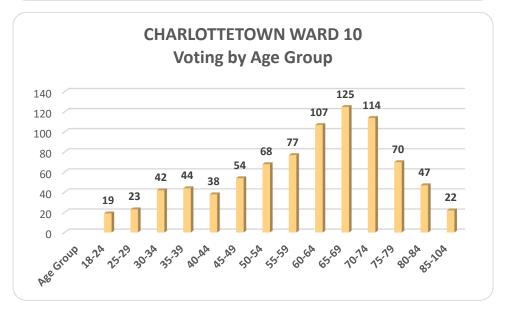
^{*} Includes all Advance, Hospital Polls, Mobile Polls, and Mail-in Ballots: 38.8% Voter Turnout

Poll	Poll Name:	Number	Number of	Rejected	Ballots Cast for Co	uncillor
No	STONEPARK	of	Valid	Ballots	Candidates	
		Eligible	Ballots Cast		GAY,	MCCABE,
		Electors			Gordon	Julie
*	Advance		476	4	86	386
1	Yorkshire Dr	337	63	0	17	46
2	Ralden Av	330	77	0	9	68
3	Richard Dr	326	73	1	15	57
4	Norwood Rd	255	43	0	8	35
5	Elena Crt	478	63	0	13	50
6	Darrach St	399	87	0	27	60
7	East Royalty Rd	438	114	1	34	79
	TOTALS	2563	996	6	209	781

^{*} Includes all Advance, Hospital Polls, Mobile Polls, and Mail-in Ballots: 38.8% Voter Turnout







WARD NO. 10 FALCONWOOD

Returning Officer: Ethan Garrett



Poll	Poll Name:	Number of	Number of	Rejected	Ballots Cast for Mayor Candidates			
No	FALCONWOOD	Eligible Electors	Valid Ballots Cast	Ballots	BROWN , Philip	MULLEN , Daniel	VILLARD, Cecil Francis	
*	Advance		305	8	149	66	89	
1	Mariner Dr	375	95	0	34	29	32	
2	Patterson Dr	304	84	2	53	13	18	
3	Sunrise Crt	312	66	2	41	12	12	
4	Oak Tree Cr	287	56	1	37	12	6	
5	Deep River Dr	339	106	1	58	9	39	
6	Andrews Crt	257	49	0	26	15	7	
7	Heartz Rd	510	88	0	46	10	31	
	TOTALS	2384	849	14	444	166	234	

^{*} Includes all Advance, Hospital Polls, Mobile Polls, and Mail-in Ballots: 35.6% Voter Turnout

Poll No	Poll Name: FALCONWOOD	Number of	Number of Valid	Rejected Ballots	Ballots Cast for Councillor Candidates
		Eligible Electors	Ballots Cast		BERNARD, Terry
*	Advance				
1	Mariner Dr	375		ΔCC	LAIMED
2	Patterson Dr	304		7100	LI (IIVILD
3	Sunrise Crt	312			
4	Oak Tree Cr	287			
5	Deep River Dr	339			
6	Andrews Crt	257			
7	Heartz Rd	510			
	TOTALS	2384			



City of Summerside

MAYOR CANDIDATES

FORD, James <u>KUTCHER, Dan</u> STEWART, Basil

WARD NAME COUNCILLOR CANDIDATES

Ward 1 <u>MACDOUGALL, Bruce</u>

St. Eleanors – Bayview

Summerside North

Ward 2 DOIRON, Justin
St. Eleanors – Slemon Park

Ward 3 <u>RAMSAY, Barb</u>

Ward 4 <u>SNOW, Cory</u>

Clifton - Market

Ward 5 <u>GALLANT, Barb</u> Hillcrest – Platte River MCMAHON, Patrick

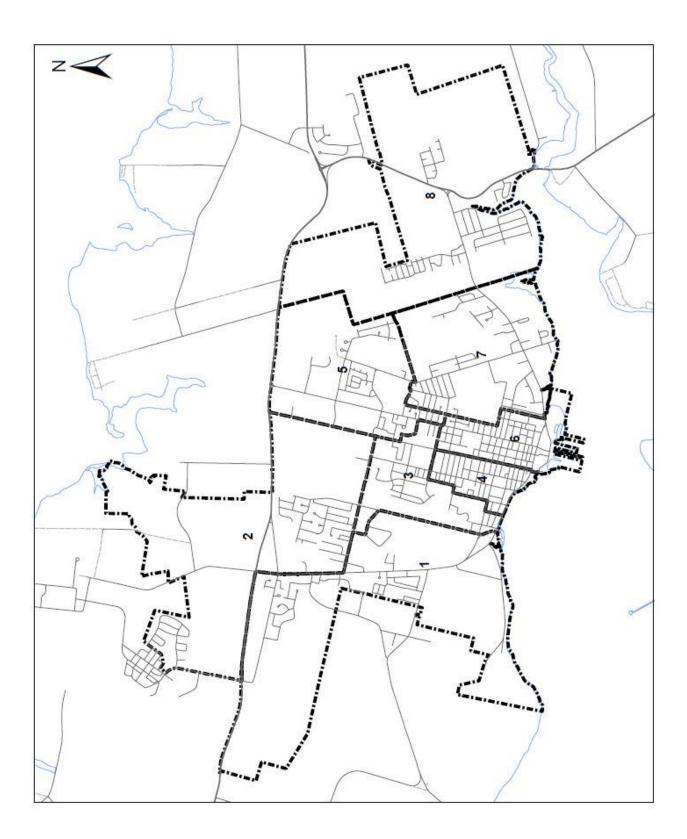
STEELE, Jim

Ward 6 <u>MCCOLEMAN, Norma</u> Center East - Downtown PERCY, Doreen

Ward 7 CAMERON, Nicholas Green Shore – Three Oaks MORRISON, Rick

Ward 8 ADAMS, Carrie

Wilmot





	Ward	Number of	Ballots Cast for Mayor Candidates		
No.		Electors	FORD, James	KUTCHER, Dan	STEWART, Basil
1	St. Eleanors – Bayview	1436	10	486	235
2	St. Eleanors – Slemon Park	1489	16	463	197
3	Summerside North	1423	31	334	295
4	Clifton – Market	1076	10	345	179
5	Hillcrest – Platte River	1438	10	377	294
6	Center East – Downtown	1182	12	363	247
7	Green Shore – Three Oaks	1391	18	489	306
8	Wilmot	1397	12	533	246
	Total	10,832	119	3390	1999

^{*} Elector: registered eligible person entitled to vote at the election Voter: has voted

HISTORIC AND CURRENT VOTER TURNOUT

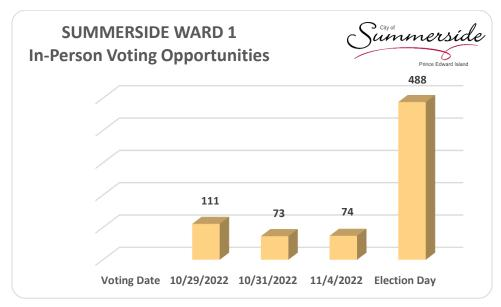
Year	# of Electors	# of Votes	Percentage	
2000	9,448	6,569	69 %	
2003	10,408	5,292	51 %	
2006	10,386	5,290	51 %	
2010	10,011	5,643	56 %	
2014	10,391	6,747	65 %	
2018	10,648	6,238	59 %	
2022	10, 834	5,536	51%	

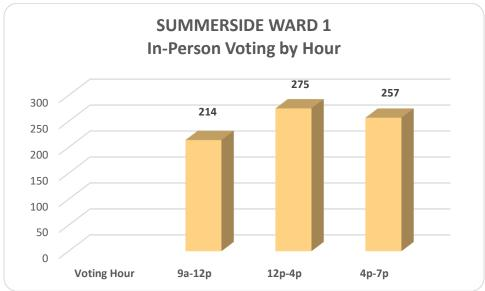
VOTER INFORMATION CARDS

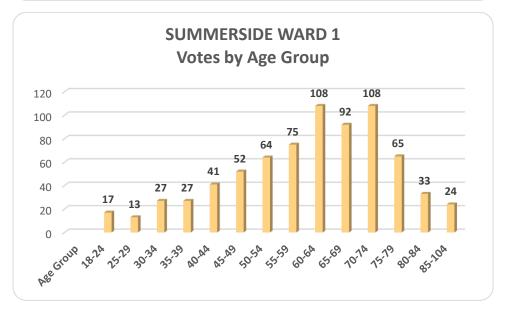
Total number of voters 5,536

Voters presenting Voter Information Cards at Polls 4,226

Percentage of voters presenting Voter Information Cards 76.4%







WARD NO. 1 St. Eleanors - Bayview

Returning Officer: Eugene Kelly

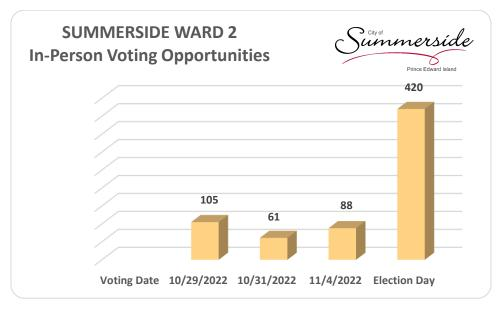


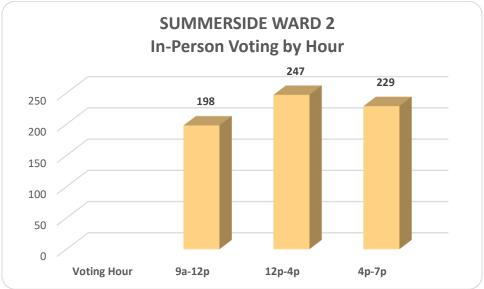
MAYOR

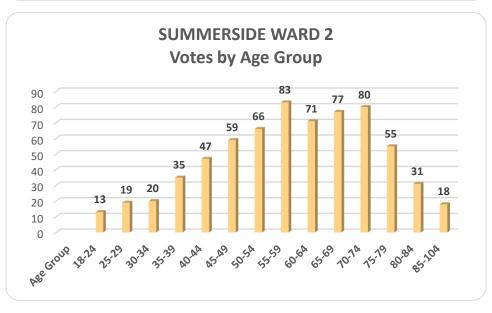
Poll	Poll Name:	Number	Number of	Rejected	Ballots Cast for Mayor Candida		andidates
No	ST ELEANORS - BAYVIEW	of Eligible Electors	Valid Ballots Cast	Ballots	FORD, James	KUTCHER, Dan	STEWART, Basil
*	Advance		260	1	3	170	86
1	MacWilliams Drive	312	145	0	3	98	44
2	Darby Drive	250	99	1	0	65	17
3	Evergreen Village	332	82	0	0	65	17
4	South Drive	543	163	0	4	88	71
	TOTALS	1437	733	2	10	486	235

^{*} Includes all Advance, Hospital Polls, Mobile Polls, and Mail-in Ballots: 51% Voter Turnout

Poll	Poll Name:	Number		Number of Rejected		Ballots Cast for Councillor Candidates	
No	ST ELEANORS -	of	V	/alid	Ballots	MACDOUGALL, Bruce	
	BAYVIEW	Eligible	В	Ballots Cast		WACDOOGALL, Bluce	
		Electors					
*	Advance				Λ.		
1	MacWilliams			ACCLAIMED			
	Drive	312					
2	Darby Drive	250					
3	Evergreen Village	332					
4	South Drive	543					
5	TOTALS	1437					







WARD NO. 2 St. Eleanors – Slemon Park

Returning Officer: Eugene Kelly

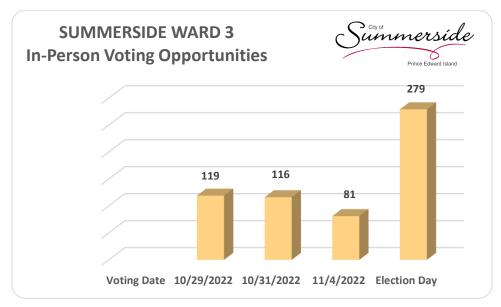


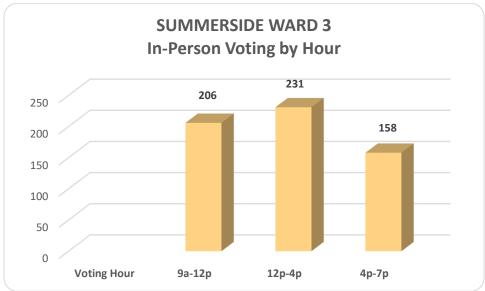
MAYOR

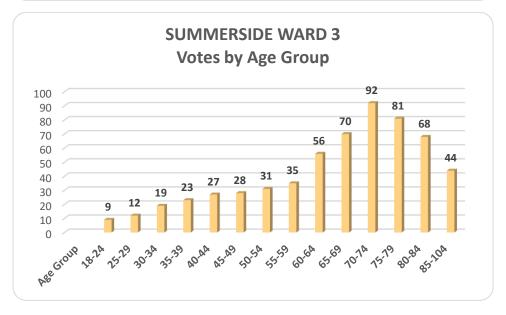
Poll	Poll Name:	Number	Number of	Rejected	Ballots Cast for Mayor Candidates		
No	ST ELEANORS – SLEMON PARK	of Eligible Electors	Valid Ballots Cast	Ballots	FORD,	KUTCHER,	STEWART,
	SLLIVION FAIR	Liectors	Ballots Cast		James	Dan	Basil
*	Advance		264	1	2	178	83
1	Maplewood Drive	400	106	0	2	71	33
2	Lily Crescent	341	95	1	0	65	29
3	East Drive	393	127	0	6	95	26
4	Slemon Park	354	86	0	6	54	26
	TOTALS	1488	678	2	16	463	197

^{*} Includes all Advance, Hospital Polls, Mobile Polls, and Mail-in Ballots: 45.5% Voter Turnout

Poll	Poll Name:	Number		Number of Rejected		Ballots Cast for Councillor Candidates		
No	ST ELEANORS –	of	V	'alid	Ballots	DOIRON, Justin		
	SLEMON PARK	Eligible	В	allots Cast		DOIRON, Justin		
		Electors						
*	Advance				Λ.			
1	Maplewood				A(CCLAIMED		
	Drive	400						
2	Lily Crescent	341						
3	East Drive	393						
4	Slemon Park	354						
5	TOTALS	1488						







WARD NO. 3 Summerside North

Returning Officer: Eugene Kelly

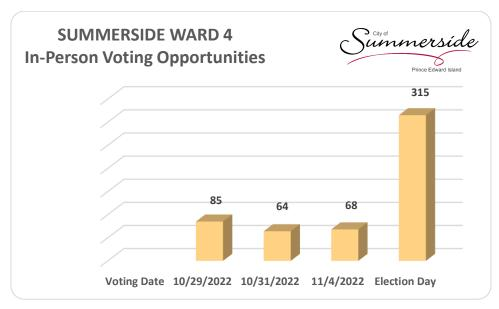


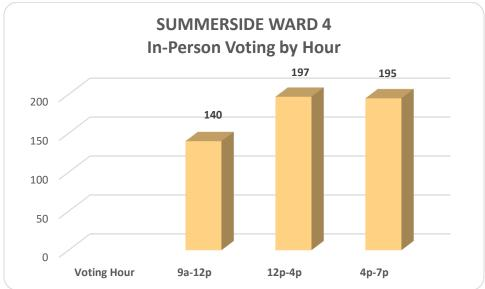
MAYOR

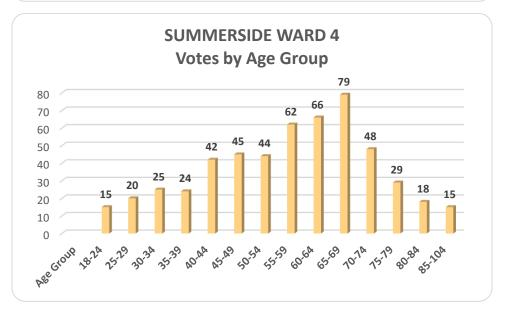
Poll	Poll Name:	Number	Number of	Rejected	Ballots Cast for Mayor Cano		andidates
No	SUMMERSIDE - NORTH	of Eligible Electors	Valid Ballots Cast	Ballots	FORD, James	KUTCHER, Dan	STEWART, Basil
*	Advance		382	1	20	168	193
1	Clark Street	264	57	0	0	31	26
2	Tower Street	529	101	0	1	66	34
3	Brophy Street	359	60	0	2	38	20
4	Raceway Drive	272	61	0	8	31	22
	TOTALS	1424	661	1	31	334	295

^{*} Includes all Advance, Hospital Polls, Mobile Polls, and Mail-in Ballots: 46.4% Voter Turnout

Poll	Poll Name:	Number		lumber of	Rejected	Ballots Cast for Councillor Candidates
No	SUMMERSIDE -	of	-	'alid	Ballots	RAMSAY, Barb
	NORTH	Eligible	В	Sallots Cast		,
		Electors				
*	Advance				Λ.	
1	Clark Street	264			A(CCLAIMED
2	Tower Street	529				
3	Brophy Street	359				
4	Raceway Drive	272				
5	TOTALS	1424				







WARD NO. 4 Clifton - Market

Returning Officer: Eugene Kelly

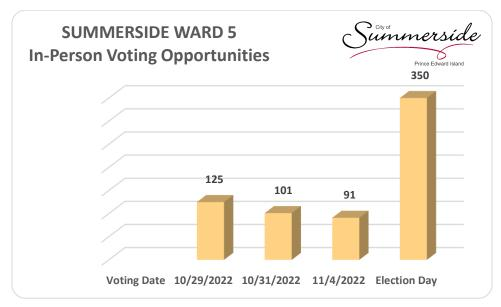


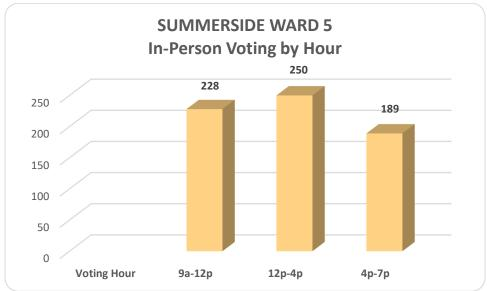
MAYOR

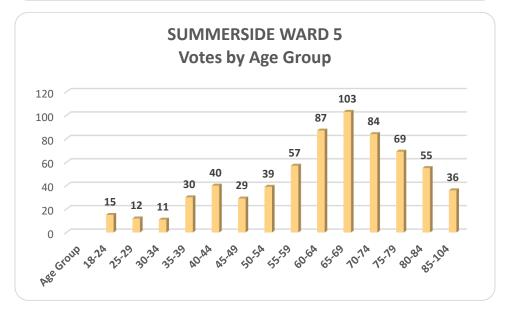
Poll	Poll Name:	Number	Number of	Rejected	Ballots Cast for Mayor Candidates		
No	CLIFTON-MARKET	of Eligible Electors	Valid Ballots Cast	Ballots	FORD, James	KUTCHER, Dan	STEWART, Basil
*	Advance		223	0	1	140	82
1	Hawthorne Avenue	259	85	0	0	59	26
2	Beaver Street	292	76	0	1	53	22
3	Court Street	279	80	0	6	51	23
4	Park Street	246	70	0	2	42	26
	TOTALS	1076	534	0	10	345	179

^{*} Includes all Advance, Hospital Polls, Mobile Polls, and Mail-in Ballots: 49.6% Voter Turnout

Poll	Poll Name:	Number	Nur	mber of	Rejected	Ballots Cast for Councillor Candidates		
No	CLIFTON-MARKET	of	Vali	id	Ballots	SNOW Com		
		Eligible	Ball	ots		SNOW, Cory		
		Electors	Cas	t				
*	Advance					0001 414 455		
1	Hawthorne Avenue	259		ACCLAIMED				
2	Beaver Street	292						
3	Court Street	279						
4	Park Street	246						
5	TOTALS	1076						







WARD NO. 5 Hillcrest - Platte River

Returning Officer: Gary Simpson



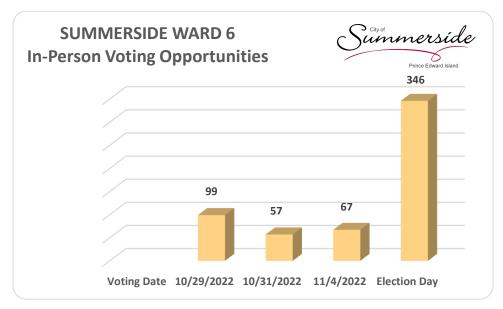
MAYOR

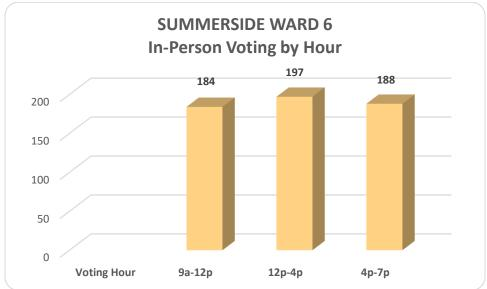
Poll	Poll Name:	Number	Number of	Rejected Ballots	Ballots Cast for Mayor Candidates			
No	HILLCREST- PLATTE RIVER	of Eligible Electors	Valid Ballots Cast		FORD, James	KUTCHER, Dan	STEWART, Basil	
*	Advance		332	0	5	171	156	
1	Arnett Avenue	269	60	0	2	23	35	
2	Boswell Crescent	282	60	0	2	39	19	
3	Grant Drive	307	73	1	1	43	28	
4	Walker Avenue	580	157	0	0	101	56	
	TOTALS	1438	682	1	10	377	294	

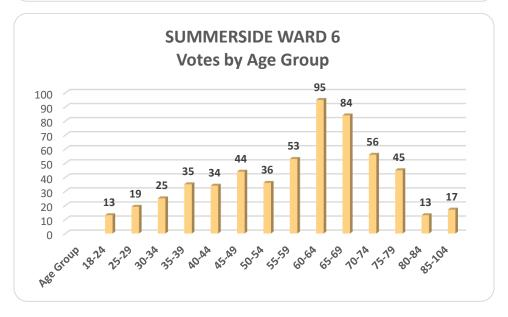
^{*} Includes all Advance, Hospital Polls, Mobile Polls, and Mail-in Ballots: 47.4% Voter Turnout

Poll	Poll Name:	Number	Number of	Rejected	Ballots Cast for Councillor			
No	HILLCREST-	of	Valid	Ballots	Candidates	Candidates		
	PLATTE RIVER	Eligible	Ballots Cast		GALLANT,	MCMAHON,	STEELE,	
		Electors			Barb	Patrick	Jim	
*	Advance		332	1	140	104	87	
1	Arnett Avenue	269	60	0	15	21	24	
2	Boswell Crescent	282	60	1	15	25	19	
3	Grant Drive	307	73	3	28	31	11	
4	Walker Avenue	580	157	1	63	52	41	
	TOTALS	1438	682	6	261	233	182	

^{*} Includes all Advance, Hospital Polls, Mobile Polls, and Mail-in Ballots: 47.4% Voter Turnout







WARD NO. 6 Center East – Downtown

Returning Officer: Gary Simpson



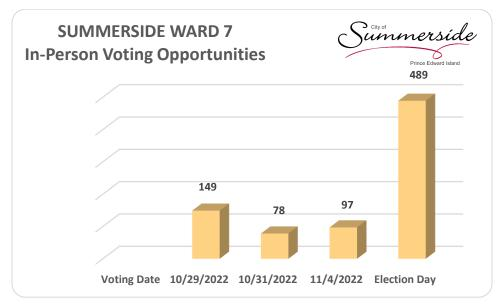
MAYOR

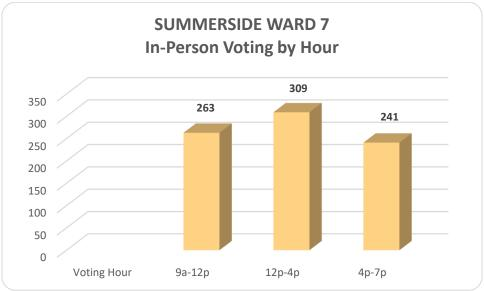
Poll	Poll Name:	Number	Number of	Rejected	Ballots Cast	for Mayor C	Candidates
No	CENTER EAST- DOWNTOWN	of Eligible Electors	Valid Ballots Cast	Ballots	FORD, James	KUTCHER, Dan	STEWART, Basil
*	Advance		280	1	6	156	117
1	Schurman Avenue	374	97	0	1	60	36
2	Convent Street	345	97	0	4	57	36
3	Fitzroy Street	291	88	2	0	59	27
4	Cambridge Street	175	64	1	1	31	31
	TOTALS	1185	626	4	12	363	247

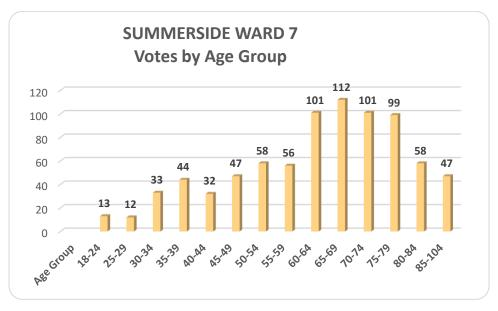
^{*} Includes all Advance, Hospital Polls, Mobile Polls, and Mail-in Ballots: 52.8% Voter Turnout

Poll	Poll Name:	Number	Number	Rejected	Ballots Cast for Councillor Candidate	
No	CENTER EAST- DOWNTOWN	of Eligible Electors	of Valid Ballots Cast	Ballots	MCCOLEMAN, Norma	PERCY, Doreen
*	Advance		280	3	157	120
1	Schurman Avenue	374	97	1	52	44
2	Convent Street	345	97	1	59	37
3	Fitzroy Street	291	86	2	47	37
4	Cambridge Street	175	64	0	42	22
	TOTALS	1185	624	7	357	260

^{*} Includes all Advance, Hospital Polls, Mobile Polls, and Mail-in Ballots: 52.6% Voter Turnout







Returning Officer: Gary Simpson



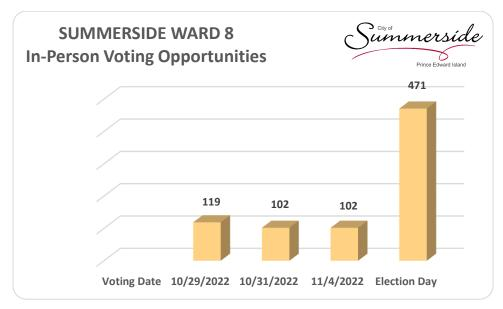
MAYOR

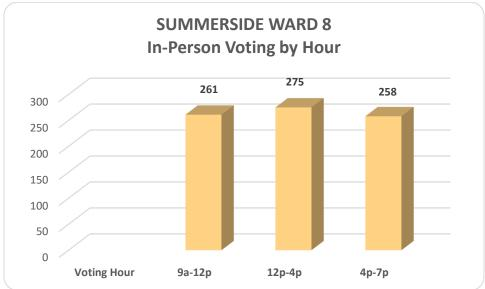
Poll	Poll Name:	Number	Number of	Rejected	Ballots Cast for Mayor Candidates		
No	GREEN SHORE- THREE OAKS	of Eligible Electors	Valid Ballots Cast	Ballots	FORD, James	KUTCHER, Dan	STEWART, Basil
*	Advance		329	1	4	191	133
1	LeFurgey Avenue	257	120	0	3	72	45
2	Rogers Avenue	274	120	1	7	83	29
3	Marine Avenue	548	147	0	1	81	65
4	Balcom Drive	309	99	0	3	62	34
	TOTALS	1388	815	2	18	489	306

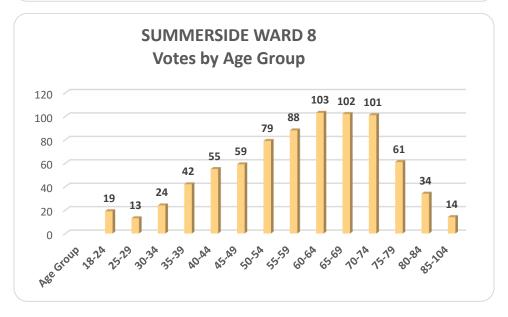
^{*} Includes all Advance, Hospital Polls, Mobile Polls, and Mail-in Ballots: 58.7% Voter Turnout

Poll	Poll Name:	Number	Number	Rejected	Ballots Cast for Cour	ncillor Candidates	
No	GREEN SHORE- THREE OAKS	of Eligible Electors	of Valid Ballots Cast	Ballots	CAMERON, Nicholas	MORRISON, Rick	
*	Advance		329	1	114	214	
1	LeFurgey Avenue	257	120	0	55	65	
2	Rogers Avenue	274	118	1	44	73	
3	Marine Avenue	548	147	1	51	95	
4	Balcom Drive	309	93	0	42	51	
	TOTALS	1388	807	3	306	498	

^{*} Includes all Advance, Hospital Polls, Mobile Polls, and Mail-in Ballots: 52.6% Voter Turnout







WARD NO. 8 Wilmot

Returning Officer: Gary Simpson



MAYOR

Poll	Poll Name:	Number	Number of	Rejected	Ballots Cast for Mayor Candidate		Candidates
No	WILMOT	of Eligible Electors	Valid Ballots Cast	Ballots	FORD, James	KUTCHER, Dan	STEWART, Basil
*	Advance		323	0	9	216	98
1	Small Avenue	446	132	0	1	76	55
2	Merriam Drive	219	87	0	2	61	24
3	Osborne Street	219	84	0	0	63	21
4	Hallie Drive	514	165	0	0	117	48
	TOTALS	1398	791	0	12	533	246

^{*} Includes all Advance, Hospital Polls, Mobile Polls, and Mail-in Ballots: 56.6% Voter Turnout

Poll	Poll Name:	Number		nber of	Rejected	Ballots Cast for Councillor Candidates
No	WILMOT	of	Vali	-	Ballots	ADAMS, Carrie
		Eligible	Ball	ots		,
		Electors	Cas	t		
*	Advance					0.001.010.450
1	Small Avenue	446			F	ACCLAIMED
2	Merriam Drive	219				
3	Osborne Street	219				
4	Hallie Drive	514				
	TOTALS	1398				



Town of Stratford

MAYOR CANDIDATES

MACDONALD, Gail

OGDEN, Steve

WARD NAME COUNCILLOR CANDIDATES

Ward 1
Kelly's Cove

DOWLING, Ron SMITH, Derek

Ward 2

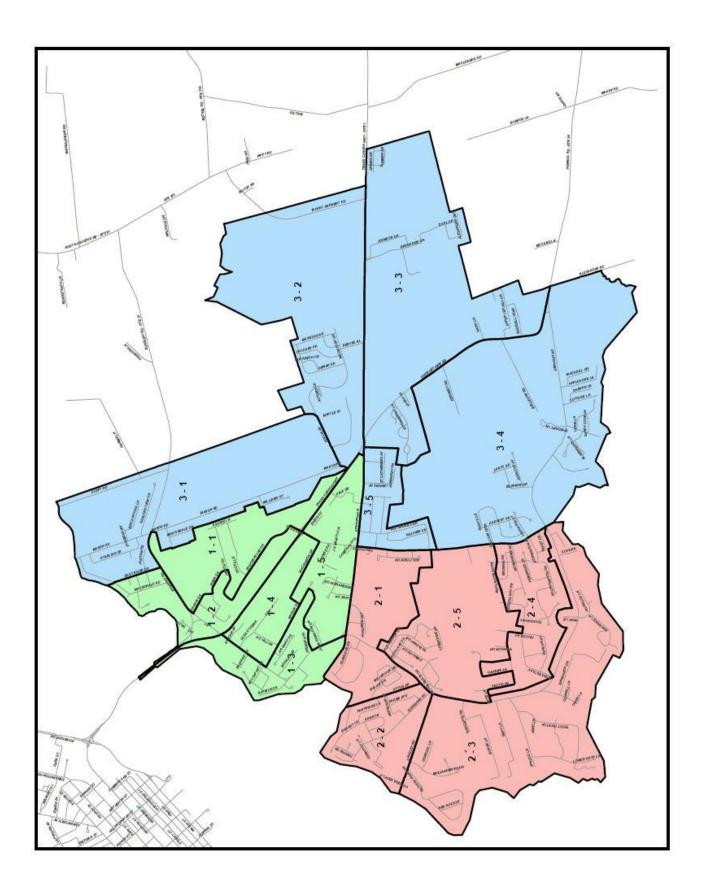
Stewart Cove BRADLEY, Ryan

CHANDLER, Jill MACDONALD, Jeff

Ward 3 CLOW, Gary

Tea Hill <u>GALLANT, Steve</u>

JACKSON, Jody





			Ballots Cast for Mayor Candidates	
No.	Ward	Number of	MACDONALD,	OGDEN,
		Electors	Gail	Steve
1	Kelly's Cove	2153	266	637
2	Stewart Cove	2356	276	919
3	Tea Hill	2311	288	734
	Total	6820	830	2290

^{*} Elector: registered eligible person entitled to vote at the election Voter: has voted

HISTORIC AND CURRENT VOTER TURNOUT #

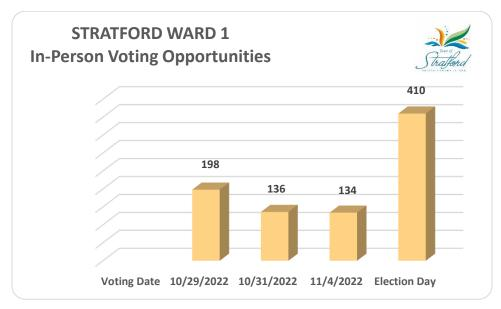
Year	of Electors	# of Voters	Percentage
2000	4,375	2,126	49 %
2003	4,713	2,778	59 %
2006	4,844	2,521	52 %
2010	5,469	2,931	54 %
2014*			
* Two wards only	4,171	1623	41 %
Ward 3 councillors	elected by acclamation		
2018	6,731	3,359	50 %
2022	6,820	3,123	45.8%

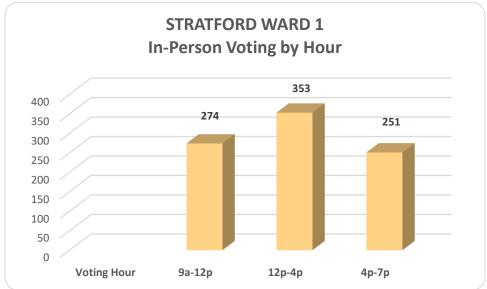
VOTER INFORMATION CARDS

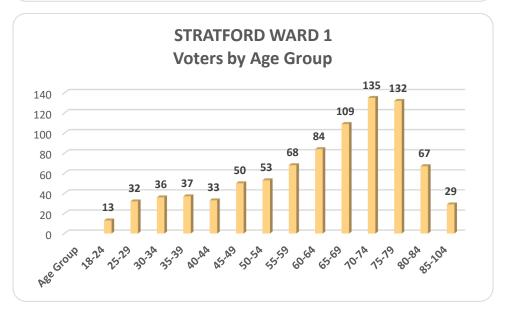
Total number of voters 3,123

Voters presenting Voter Information Cards at Polls 2,559

Percentage of voters presenting Voter Information Cards 82%







WARD NO. 1 Kelly's Cove

Returning Officer: Dennis "Rick" Richard



MAYOR

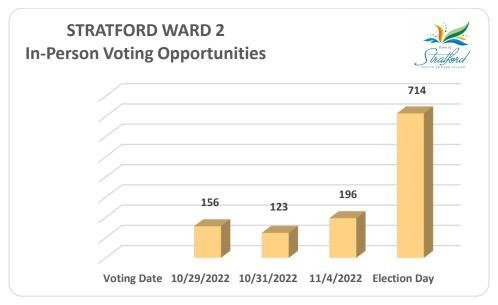
				Ballots cast for Mayor Candidates				
	Polling Division	Number of	Rejected	MACDONALD,	OGDEN,			
		Electors	Ballots	Gail	Steve			
	Advance*		2	141	351			
1	Shakespeare Dr	525	0	26	62			
2	Horton Dr	389	0	14	53			
3	Aylward Dr	416	1	32	67			
4	Glen Stewart Dr	333	1	23	30			
5	Antree Dr	490	0	30	74			
	TOTALS	2153	4	266	637			

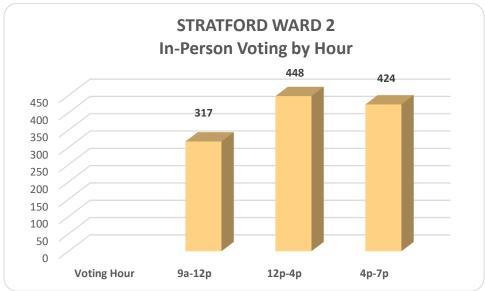
^{*} Includes all Advance, Mobile Polls and Mail-in Ballots

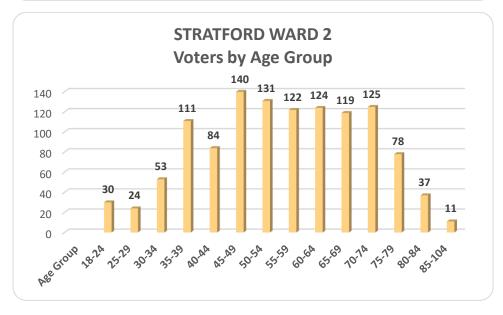
Number of Voters 907, Voter turnout: 42%

			Ballots cast for Councillor Candidates			
	Polling Division	Number of	Rejected	COX, Gordie	DOWLING, Ron	SMITH, Derek
		Electors	Ballots			
	Advance*		1	351	240	246
1	Shakespeare Dr	525	0	59	55	33
2	Horton Dr	389	1	42	32	32
3	Aylward Dr	416	0	69	49	33
4	Glen Stewart Dr	333	0	30	21	23
5	Antree Dr	490	0	79	53	48
	TOTALS	2153	2	630	450	415

^{*} Includes all Advance, Mobile Polls and Mail-in Ballots







WARD NO. 2 Stewart Cove

Returning Officer: Dennis "Rick" Richard



MAYOR

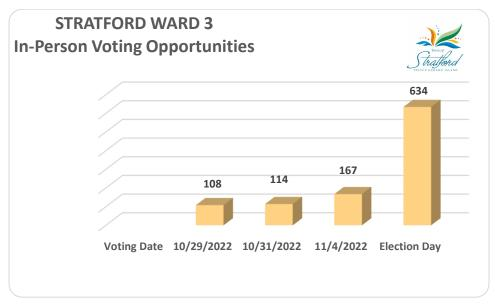
				Ballots cast for Mayor Candidates				
	Polling Division	Number of	Rejected	MACDONALD,	OGDEN,			
		Electors	Ballots	Gail	Steve			
	Advance*		0	99	378			
1	Glencove Dr	380	1	35	82			
2	Rosebank Rd	371	1	37	74			
3	Spruce Ln	439	0	34	96			
4	Bonavista Ave	602	0	44	144			
5	Woodlane Dr	564	1	27	145			
	TOTALS	2356	3	276	919			

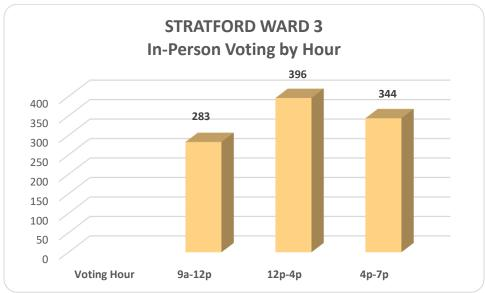
^{*} Includes all Advance, Mobile Polls and Mail-in Ballots

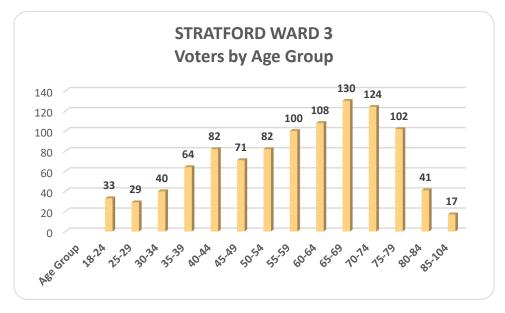
Number of Voters 1,195, Voter turnout: 50.7%

				Ballots cast for Councillor Candidates				
	Polling Division	Number of	Rejected	BRADLEY, Ryan	CHANDLER, Jill	MACDONALD, Jeff		
		Electors	Ballots					
	Advance*		1	228	286	301		
1	Glencove Dr	380	0	62	86	65		
2	Rosebank Rd	371	1	62	60	71		
3	Spruce Ln	439	0	60	66	79		
4	Bonavista Ave	602	0	64	134	116		
5	Woodlane Dr	564	0	66	95	120		
	TOTALS	2356	2	542	727	752		

^{*} Includes all Advance, Mobile Polls and Mail-in Ballots









WARD NO. 3 Tea Hill

Returning Officer: Dennis "Rick" Richard

MAYOR

				Ballots cast for Mayor Candidates				
	Polling Division	Number of	Rejected	MACDONALD,	OGDEN,			
		Electors	Ballots	Gail	Steve			
	Advance*		0	105	286			
1	Mason Rd	604	0	43	120			
2	MacIntosh Dr	399	1	18	62			
3	Johnson Dr	445	2	43	80			
4	Kennedy Rd	469	0	35	99			
5	MacPherson Ave	394	0	44	87			
	TOTALS	2311	3	288	734			

^{*} Includes all Advance, Mobile Polls and Mail-in Ballots

Number of Voters 1,025, Voter turnout: 44.3%

		Number		Ballots cast for Councillor Candidates				
	Polling Division	of	Rejected	CLOW, Gary	GALLANT, Steve	JACKSON, Jody		
		Electors	Ballots					
	Advance*		0	235	220	230		
1	Mason Rd	604	0	66	110	84		
2	MacIntosh Dr	399	0	37	48	44		
3	Johnson Dr	445	0	71	62	89		
4	Kennedy Rd	469	1	63	92	82		
5	MacPherson Ave	394	0	71	79	82		
	TOTALS	2311	1	543	611	611		

^{*} Includes all Advance, Mobile Polls and Mail-in Ballots

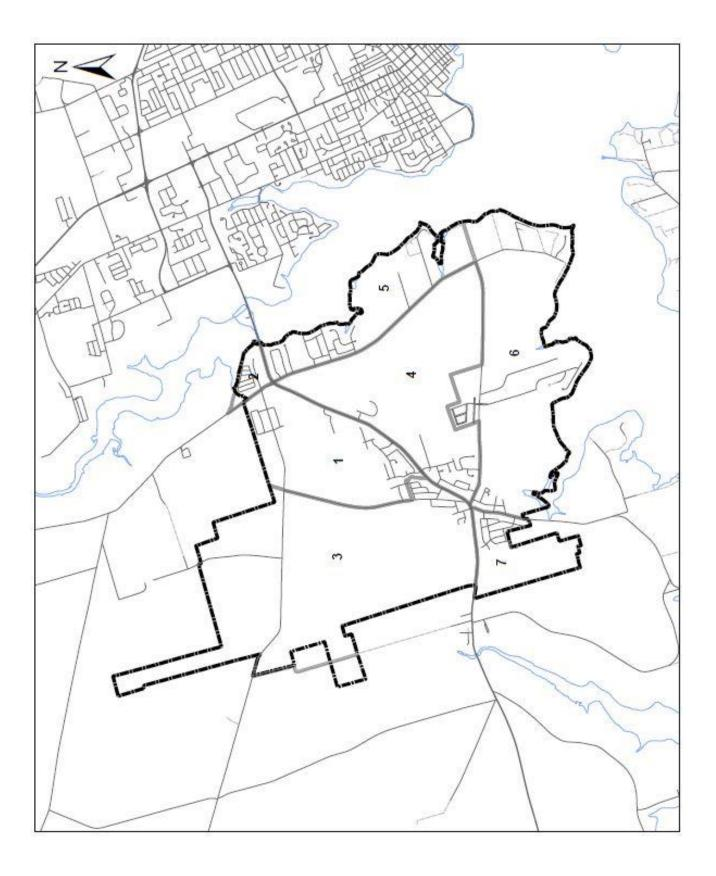


MAYOR CANDIDATES

MCCOURT, Minerva

OPEN WARD COUNCILLOR CANDIDATES

BARNES, Elaine
CAMPBELL, Steve
FRIZZELL, Corey
FULLERTON, Glen "Barney"
HERLIHY, Judy
MACISAAC, Jill
STEVENSON, Cory





			Ballots Cast for Mayor Candidates
No.	Ward	Number of	MCCOURT,
		Electors	Minerva
	OPEN WARD	4,184	ACCLAIMED

^{*} Elector: registered eligible person entitled to vote at the election Voter: has voted

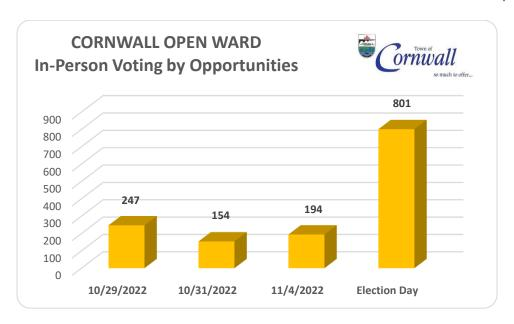
HISTORIC AND CURRENT VOTER TURNOUT #

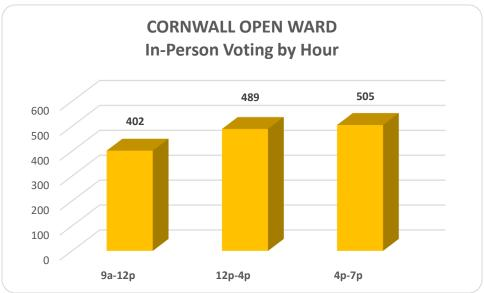
Year	of Electors	# of Voters	Percentage
2000	2,901	1,388	48 %
2003	3,257	1,307	40 %
2006	3,066	n/a – Mayor wa	s acclaimed
2010	3,176	1,296	41 %
2014	3,238	1,711	53 %
2018	3,692	1,820	49 %
2022	4184	1,402	33.5%

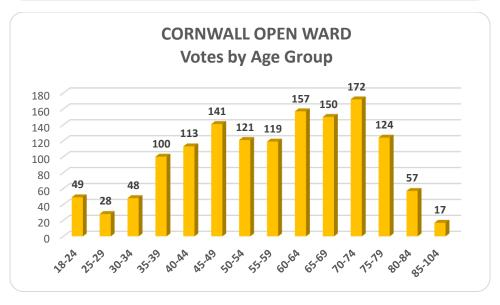
VOTER INFORMATION CARDS

Total number of voters 1,402

Voters presenting Voter Information Cards at Polls 1,117
Percentage of voters presenting Voter Information Cards 79.7%







CORNWALL: OPEN WARD Returning Officer: Bev Gaudet



MAYOR

		Polling Division	Number of Electors
	*	Advance	
1		East Wiltshire	759
2		Chateau Estates	325
3		Cornwall North	465
4		Cornwall East	760
5		York Point	571
6		Ferry Rd	921
7		Cornwall South	383
		TOTALS	4184

Ballots cast for Mayor Candidates Minerva McCourt **ACCLAIMED**

COUNCILLOR

Poll	Polling Division	# Eligible	Rejected				
		Electors	Ballots	BARNES,	CAMPBELL,	FRIZZELL,	FULLERTON,
				Elaine	Steven	Corey	Glen Barney
	Advance		0	388	400	344	221
1	East Wiltshire	759	1	76	82	71	51
2	Chateau Estates	325	0	24	17	21	22
3	Cornwall North	465	2	69	58	72	42
4	Cornwall East	760	0	104	82	98	81
5	York Point	571	0	54	53	56	34
6	Ferry Rd	921	0	137	139	148	88
7	Cornwall South	383	0	56	61	36	50
	TOTALS	4184	3	908	892	846	589

^{*} Includes all Advance, and Mail-in Ballots

Poll	Polling Division	# Eligible	Ballots cast for Councillor Candidates				
		Electors	HERLIHY , Judy	MACISAAC, Jill	STEVENSON, Cory		
	Advance		442	449	461		
1	East Wiltshire	759	87	95	88		
2	Chateau Estates	325	20	31	27		
3	Cornwall North	465	63	74	82		
4	Cornwall East	760	91	108	111		
5	York Point	571	54	61	60		
6	Ferry Rd	921	142	162	165		
7	Cornwall South	383	50	61	67		
	TOTALS	4184	949	1041	1061		

^{*} Includes all Advance, and Mail-in Ballots



Town of Three Rivers

MAYOR CANDIDATES BROW, Ray

JOHNSTON, Debbie

COUNCILLOR CANDIDATES WARD NAME

Ward 1 MUNRO, Allan

Gaspereaux VAN DONKERSGOED, M. Anne

Ward 2 DOYLE, Sarah

Montague MACFARLANE, John

SPIN, Wayne

Ward 3 MACDONALD, Martina J.

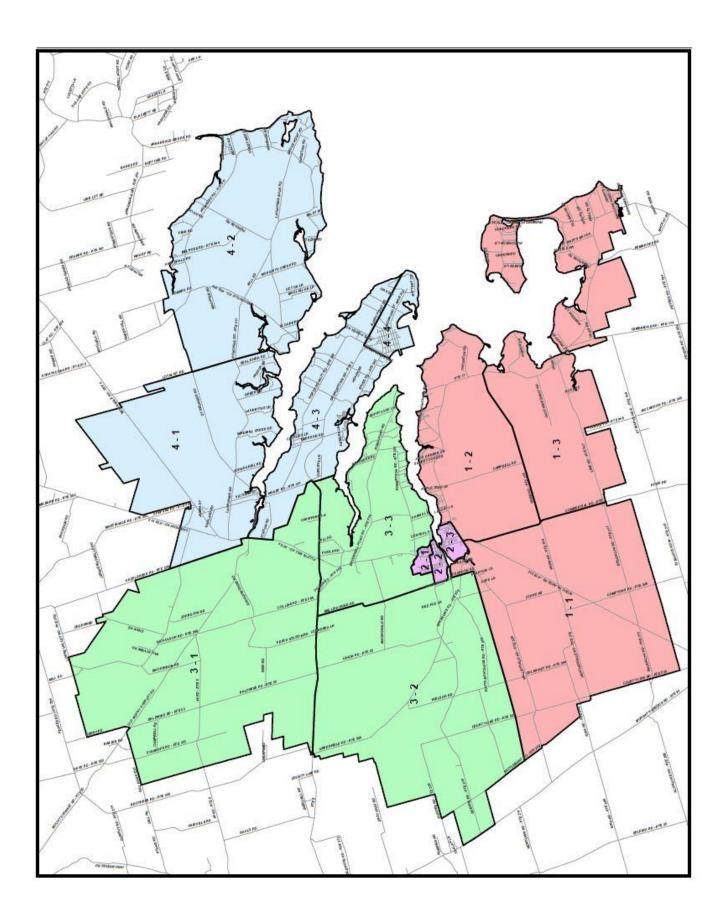
Brudenell MCGRATH, David

REID, Andrew VAN DYKE, John

Ward 4 GALWAY, Brendon Launching

JENKINS, Cody

LETHBRIDGE, Robert MACLEAN, Cindy





Town of Three Rivers

MAYOR

		Number	Ballots Cast for May	or Candidates
No.	Ward	of Electors	BROW, Ray	JOHNSTON, Debbie
1	Gaspereaux	1,388	126	268
2	Montague	1,341	130	371
3	Brudenell	1,406	218	294
4	Launching	1,348	379	166
	TOTALS	5,483	853	1099

^{*} Elector: registered eligible person entitled to vote at the election Voter: has voted

HISTORIC AND CURRENT VOTER TURNOUT #

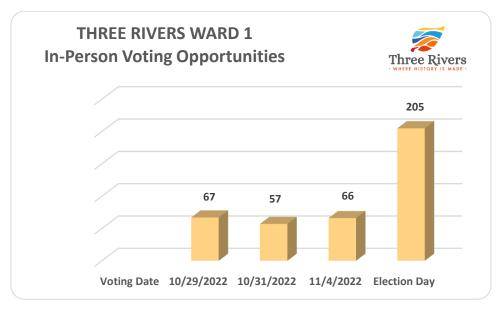
Year	of Electors	# of Voters	Percentage
2022	5,484	1,998	36.4%

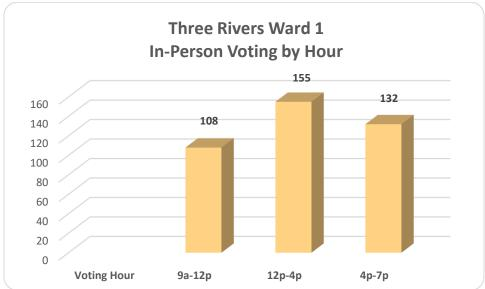
VOTER INFORMATION CARDS

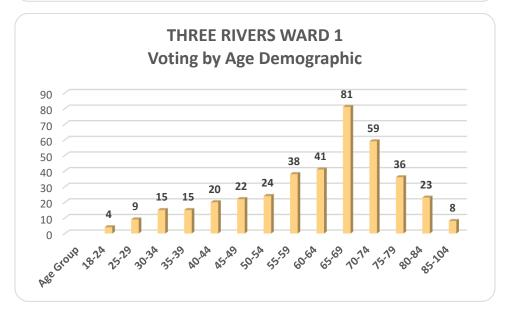
Total number of voters 1,998

Voters presenting Voter Information Cards at Polls 1,498

Percentage of voters presenting Voter Information Cards 75%







WARD NO. 1 GASPERAUX

Returning Officer: Sean Halley



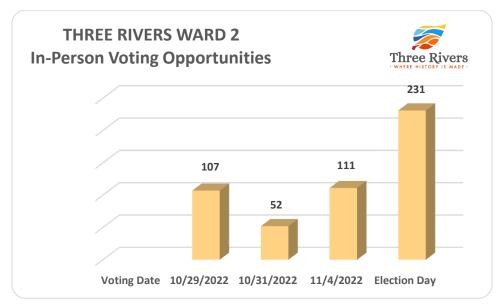
MAYOR

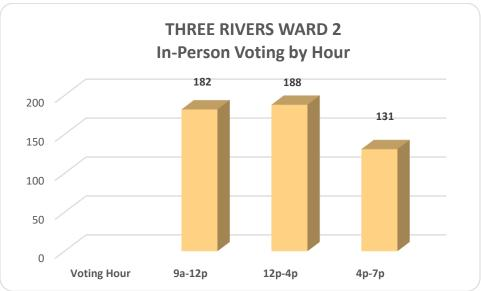
	Polling	Number of		Ballots cast for Mayor Candidates			
	Division:	Electors	Rejected	BROW, Ray	JOHNSTON, Debbie		
	GASPEREAUX		Ballots				
	Advance*		2	56	135		
1	Kilmuir	364	0	13	26		
2	Lower Montague	554	0	39	59		
3	Albion	470	0	18	48		
	TOTALS	1,388	2	126	268		

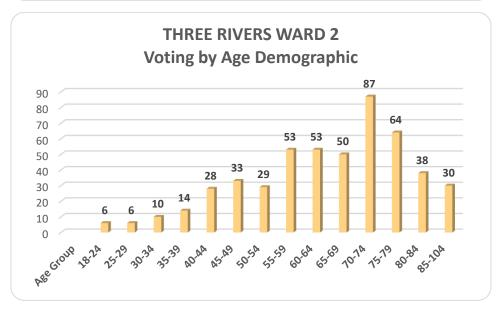
^{*} Includes all Advance, Hospital Polls, Mobile Polls, and Mail-in Ballots

Number of Voters 396, Voter turnout: 28.5%

	Polling Division	Number of	Ballots cast for Mayor Candidates		
	GASPERAUX	Electors	MUNRO, Alan	VAN DONKERSGOED, M. Anne	
	Advance*				
1	Kilmuir	364	ACCLAIMED	ACCLAIMED	
2	Lower Montague	554			
3	Albion	470			
	TOTALS	1,388			







WARD NO. 2 MONTAGUE

Returning Officer: Sean Halley



MAYOR

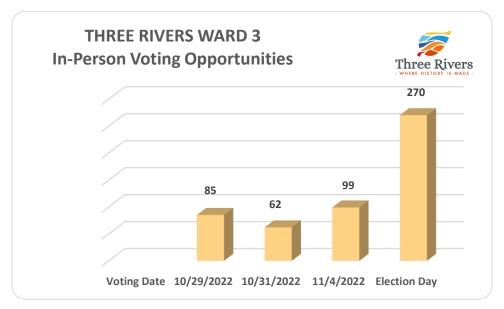
	Polling Division:	Number of	Ballots cast for Mayor Candidates				
	MONTAGUE	Electors	Rejected Ballots	BROW, Ray	JOHNSTON, Debbie		
	Advance*		6	67	220		
1	MacIntyre Ave	399	1	19	50		
2	Riverside Dr	513	0	22	55		
3	Montague South	429	2	22	46		
	TOTALS	1,341	9	130	371		

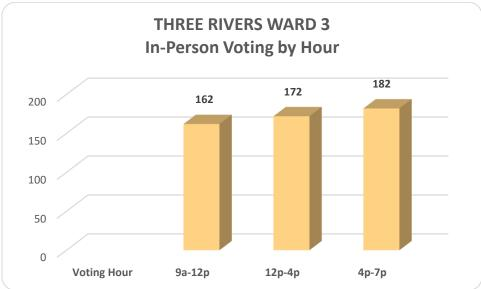
^{*} Includes all Advance, Hospital Polls, Mobile Polls, and Mail-in Ballots

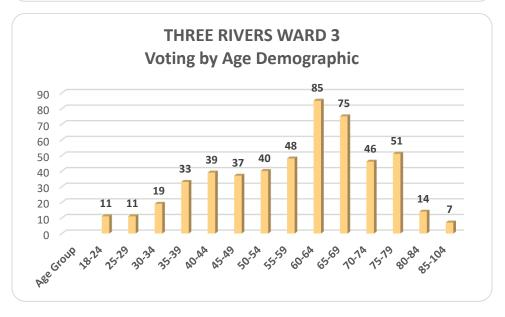
Number of Voters 510, Voter turnout: 38%

	Polling Division:	Number of	Ballots cast for Councillor Candidates					
	MONTAGUE	Electors	Rejected	DOYLE, Sarah	MACFARLANE,	SPIN, Wayne		
			Ballots		John			
	Advance*		2	138	202	184		
1	MacIntyre Ave	399	0	38	48	37		
2	Riverside Dr	513	1	37	62	42		
3	Montague South	429	0	49	43	29		
4	TOTALS	1,341	3	262	355	292		

^{*} Includes all Advance, Hospital Polls, Mobile Polls, and Mail-in Ballots







WARD NO. 3 BRUDENELL

Returning Officer: Marie Curran



MAYOR

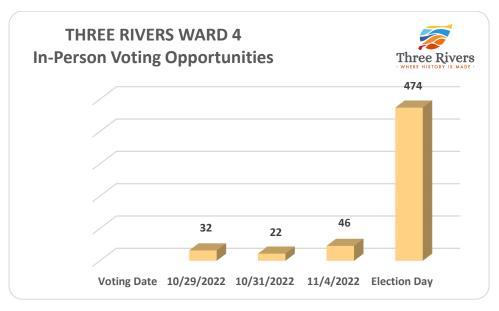
Poll	Polling Division:	Number of	Ballots cast for Mayor Candidates			
No	BRUDENELL	Electors				
			Rejected	BROW, Ray	JOHNSTON, Debbie	
			Ballots			
	Advance*		3	99	145	
1	48 Road	428	0	32	35	
2	Union Road	532	0	43	63	
3	Roma Point Road	447	1	44	51	
	TOTALS	1,407	4	218	294	

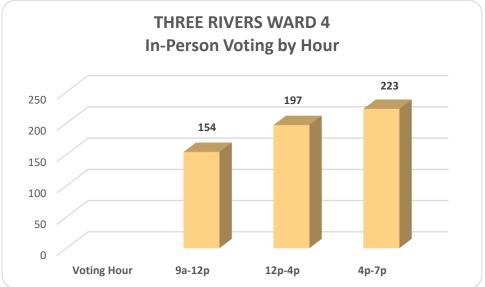
^{*} Includes all Advance, Hospital Polls, Mobile Polls, and Mail-in Ballots

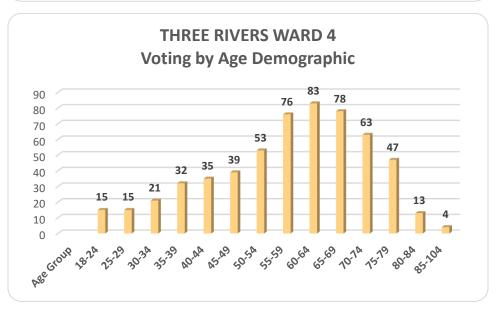
Number of Voters 516, Voter turnout: 36.6%

Poll	Polling Division:	Number	Rejected					
No	BRUDENELL	of Eligible Electors	Ballots	MACDONALD, Martina J.	MCGRATH, David	REID, Andrew	VAN DYKE, John	
*	Advance		0	136	60	61	187	
1	48 Road	428	0	34	38	13	31	
2	Union Road	532	0	55	25	33	73	
3	Roma Point Road	447	0	53	13	35	62	
	TOTALS	1,407	0	278	136	142	352	

^{*} Includes all Advance, Hospital Polls, Mobile Polls, and Mail-in Ballots







WARD NO. 4 LAUNCHING

Returning Officer: Marie Curran



MAYOR

Poll No	Polling Division: LAUNCHING	Number of	Ballots cast for Mayor Candidates		
		Electors	Rejected Ballots	BROW, Ray	JOHNSTON, Debbie
	Advance*		0	57	21
1	Cardigan North	324	1	41	33
2	Degros Marsh	214	0		22
3	Georgetown Royalty	357	1	104	43
4	Georgetown	453	6	144	47
	TOTALS	1348	8	379	166

^{*} Includes all Advance, Hospital Polls, Mobile Polls, and Mail-in Ballots

Number of Voters 553, Voter turnout: 41%

Poll	Polling Division:		Rejected	Ballots Cast for Councillor Candidates			
No	LAUNCHING		Ballots	GALWAY, Brendon	JENKINS, Cody	LETHBRIDGE, Robert	MACLEAN, Cindy
*	Advance		0	17	68	20	64
1	Cardigan North	324	0	15	40	32	34
2	Degros Marsh	214	0	10	28	29	35
3	Georgetown Royalty	357	0	45	107	18	101
	Georgetown	453		70	153	8	124
	TOTALS	1,348	0	157	396	107	358

^{*} Includes all Advance, Hospital Polls, Mobile Polls, and Mail-in Ballots